Stock Returns, Market Trends, and Information Theory: A Statistical Equilibrium Approach

Emanuele Citera

Ph.D. Candidate

Department of Economics New School for Social Research

www.emanuelecitera.com

ICAPE 2022 Virtual Conference

January 10, 2022

◆□>
◆□>
●

The search for serial correlations in stock returns has been one the main criteria to assess market efficiency (Fama, 1965; Bhowmik and Wang, 2020).

Three main issues associated with serial correlations:

- Sample size and power of econometric test (Shiller, 2015).
- Sources of statistical dependence and randomness (Fama, 1965).
- Informational component of stock prices (Mantegna and Stanley, 1999).

- Analyzing the **statistical regularities** of stock returns through an **entropy-constrained statistical equilibrium model**.
- Explaining randomness in stock prices as the result of **unintended consequence of investors** seeking higher rates of return.
- Providing an original assessment of the Efficient Market Hypothesis by considering the role of unfulfilled expectations of investors, and how they impact stock market volatility.

S&P 500 individual companies' daily adjusted stock prices (Yahoo Finance), from which we compute daily logarithmic returns:

$$r_{i,t} = \log[p_{i,t}] - \log[p_{i,t-1}]$$
(1)

Sample:

- January 1, 1988 December 31, 2019.
- Observations: 3,004,150.
- Divided into bull markets, bear markets, and corrections.

We consider the **cross-sectional distributions** of individual companies' returns, and then analyze their statistical regularities.

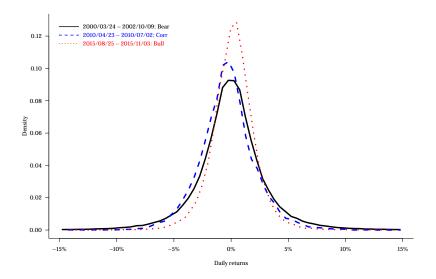


Figure 1: Cross-sectional distributions over bull, bear markets, and corrections.

Emanuele Citera (NSSR)

ICAPE 2022

January 10, 2022

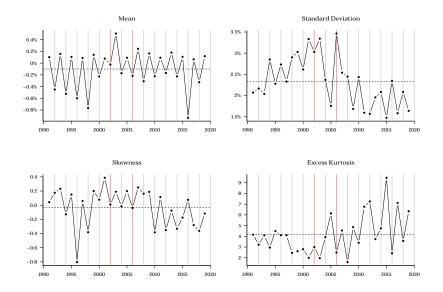


Figure 2: Empirical moments over bull, bear markets (red bars), and corrections (grey bars).

Emanuele Citera (NSSR)

January 10, 2022 6

Quantal Response Statistical Equilibrium

The Quantal Response Statistical Equilibrium model (Scharfenaker and Foley, 2017) provides a theoretical framework which explaines observed statistical regularities through a process of Smithian competition.

Entropy-constrained model, which derives equilibrium as an information theoretic probability distribution representing all possible states of the system.

Three main components of the model:

- **9** Quantal response behavior of market participants (μ, T) .
- **2** Negative feedback of individual actions on outcomes (α, S) .

3 Role of expectations
$$(\zeta = \mu - \alpha)$$
.

7/16

Quantal Response

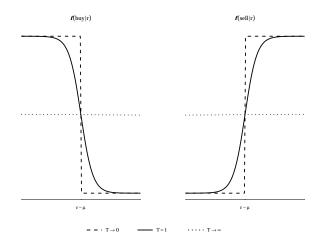


Figure 3: Logit quantal response conditional probabilities for various values of T and $\mu = 0$.

Emanuele Citera (NSSR)

January 10, 2022 8

Negative Feedback

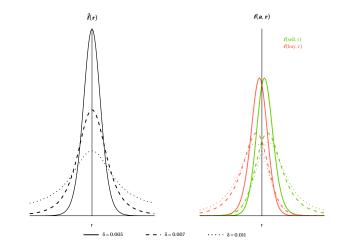


Figure 4: Marginal and joint frequency distributions for different values of δ .

Expectations

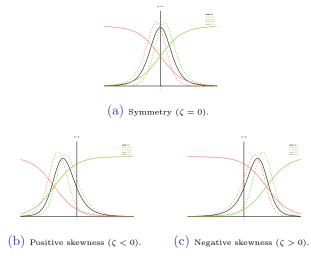


Figure 5: Marginal, conditional, and joint frequency distributions for fulfilled and unfulfilled expectations.

Emanuele Citera (NSSR)

ICAPE 2022

January 10, 2022 10

Results

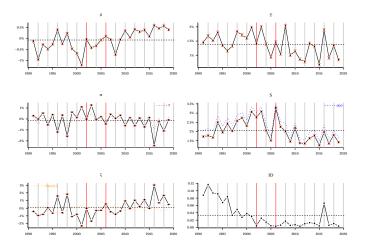


Figure 6: Parameter estimates (%/day).

ICAPE 2022

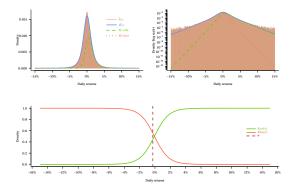


Figure 7: Bull market: 2003/03/11 - 2007/10/09.

ID	μ	Т	α	S	\bar{r}	ζ	δ	f[buy]	f[sell]
0.0048	-0.0702	0.9314	0.2077	1.5154	-0.2780	0.0924	0.8641	0.4726	0.5274

Table 1: Parameter estimates (%/day).

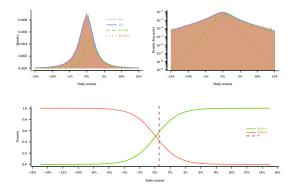


Figure 8: Bear market: 2007/10/09 - 2009/03/09.

ID	μ	Т	α	S	\bar{r}	ζ	δ	f[buy]	f[sell]
0.0036	0.1064	1.4626	-0.4501	3.2834	0.5566	-0.2159	1.9037	0.5315	0.4685

Table 2: Parameter estimates (%/day).

- We find evidence of punctuated statistical equilibrium over multiple market periods, disrupted by structural changes affecting the stock market.
- We find evidence of significant deviations of individual expectations from market outcomes over extended time periods, even though they remain consistent in the long-run.
- We show how the stochastic nature of stock prices can be explained as the spontaneous convergence of the system towards a market convention.

14/16

Thank You!

3

- Bhowmik, R. and S. Wang (2020). Stock market volatility and return analysis: A systematic literature review. *Entropy* 22(5), 522.
- Fama, E. F. (1965). The behavior of stock-market prices. The Journal of Business 38(1), 34–105.
- Mantegna, R. N. and H. E. Stanley (1999). Introduction to Econophysics: Correlations and Complexity in Finance. Cambridge University Press.
- Scharfenaker, E. and D. K. Foley (2017). Quantal response statistical equilibrium in economic interactions: Theory and estimation. *Entropy* 19(9), 444.
- Shiller, R. J. (2015). Irrational Exuberance: Revised and Expanded Third Edition. Princeton University Press.